BPSC 031 "Spring Wildflowers"

Lab 1. Botanical gardens, herbarium, and intro to vegetative morphology

1. UCR Botanical Gardens

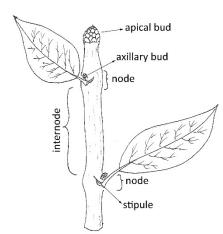
- a. Analyze the scientific and educational role of maintaining live plant collections.
- b. Observe and explore the adaptations of desert plants to survive aridity and drought.
- c. Note and discuss the concept of convergent evolution in American vs. African desert plants: Note the morphological similarity between American cacti and agaves compared to African spurges and aloes.

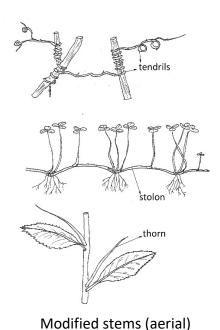
2. UCR Herbarium

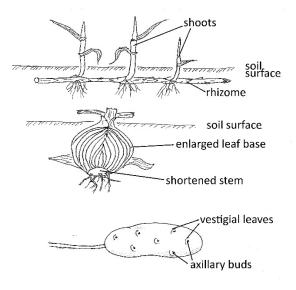
- a. Analyze the scientific importance of dry plant collections.
- b. Discuss how plants are preserved in herbarium cabinets.
- c. Visit the web site of the Consortium of California Herbaria at the Berkeley server: http://ucjeps.berkeley.edu/consortium/

3. Introduction to vegetative morphology

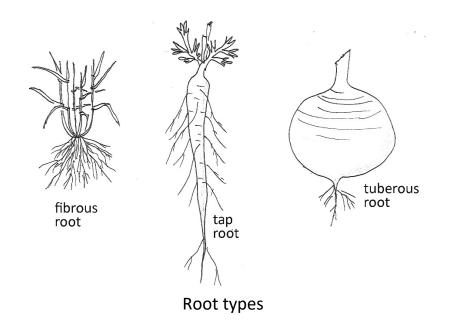
- a. In the lab, observe the basic parts of the typical plant metamere: node, internode, leaves, and axillary bud.
- b. Observe the basic metamere in highly transformed stems, such as rosettes, bulbs, tubers or rhizomes.
- c. Draw and interpret the metamere in any of the plants available in the lab.
- d. Compare the metamere with the roots of a plant: Does the root system have scales/leaves, does it have noticeable axillary buds?

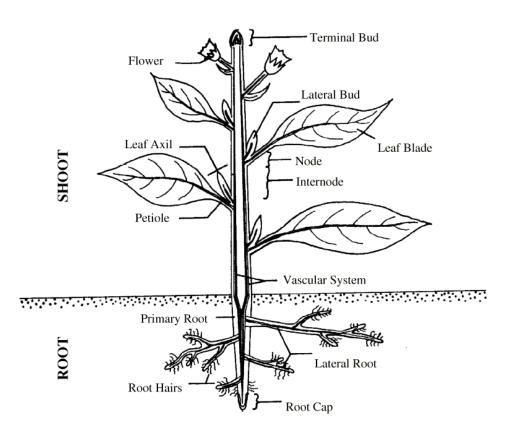






Modified stems (subterranean)





Principal parts of a flowering plant